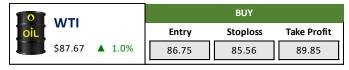

PMEX UPDATE (Evening)






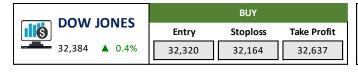



106 850.9 Feature	GOLD			BUY	
	GOLD		Entry	Stoploss	Take Profit
	\$1,737	▲ 0.5%	1,732.60	1,726.14	1,750.85
	71,737	2 0.370	1,/32.60	1,726.14	1,750.




















CRD UCD			
GBP-USD	Entry	Stoploss	Take Profit
\$1.1671 A 0.7%	1.1656	1.1630	1.1737

Maior Headlines

Oil prices drop amid China COVID curbs, possible rate hikes and Europe. Brent crude futures dropped \$1.28, or 1.4%, to \$91.56 a barrel by 0330 GMT, after settling 4.1% see more...

Gold Creeps Higher as Dollar Eases Ahead of CPI Data

Gold prices inched higher on Monday, retaining mild gains hawkish Fed bets from last week as the dollar fell further from 20-year highs rose 0.1% to \$1,718.83 an ounce, while gold futures edged up to \$1,730.0 an ounce by 19:15 ET (23:15 GMT). Both see more...

Dow Futures Move Higher After Winning Week

Oil prices fell on Monday with the global fuel demand outlook U.S. stock futures were trading higher during Sunday's hurdle, US inflation eyed overshadowed by COVID-19 restrictions in China and the evening deals, after major benchmark averages snapped potential for further interest rate hikes in the United States three consecutive weeks of decline while market participants sluggish session as China's off and a light calendar joins prelook ahead to key inflation data set to be released later in the week. By 19:10 ET (23:10 GMT) Dow Jones Futures and see more...

USD/JPY oversteps 143.00, more upside seems favored on GBP/USD stays mildly bid below 1.1650 as BOE postpones

ahead of key U.S. inflation data this week. Spot gold prices opening and is hovering around 143.00 in the Asian session. the UK's data-filled week during early Monday. Even so, a The asset is expected to advance further after slaughtering softer US dollar and hopes of the faster rate hike from the the immediate hurdle of 143.00 as the Federal Reserve see more... Bank of England (BOE), mainly due to Liz Truss' see more...

EUR/USD: Hawkish bets on ECB favor bulls to aim for 1.0115

EUR/USD grinds higher around 1.0090 during Monday's data anxiety. However, the recently hawkish comments from the European Central Bank (ECB) policymakers keep see more...

meeting, UK data, US inflation eyed

The USD/JPY pair has advanced sharply after a little shaky GBP/USD grinds higher around 1.1625-30 as traders brace for

Abbasi and Company (Private) Limited

FOREX MARKET'S STATISTICS



Event	Dates	Time	Currency	Importance	Actual	Forecast	Previous
China - Mid-Autumn Moon Festival	12-Sep-22	All Day		Holiday			
GDP (MoM)	12-Sep-22	11:00 AM	GBP	High Volatility	0.2%	0.3%	-0.6%
Manufacturing Production (MoM) (Jul)	12-Sep-22	11:00 AM	GBP	High Volatility	0.1%	0.4%	-1.6%
Monthly GDP 3M/3M Change	12-Sep-22	11:00 AM	GBP	High Volatility	0.0%		-0.1%
Average Earnings Index +Bonus (Jul)	13-Sep-22	11:00 AM	GBP	High Volatility		5.2%	5.1%
Claimant Count Change (Aug)	13-Sep-22	11:00 AM	GBP	High Volatility		-13.2K	-10.5K
BoE Gov Bailey Speaks	13-Sep-22	1:00 PM	GBP	High Volatility		-13.2K	-10.5K
German ZEW Economic Sentiment (Sep)	13-Sep-22	2:00 PM	EUR	High Volatility		-60	-55.3
Core CPI (MoM) (Aug)	13-Sep-22	5:30 PM	USD	High Volatility		0.3%	0.3%
· · · · · ·	•						0.5%
CPI (MoM) (Aug)	13-Sep-22	5:30 PM	USD	High Volatility		-0.1%	
CPI (YoY) (Aug)	13-Sep-22	5:30 PM	USD	High Volatility		8.1%	8.5%
CPI (YoY) (Aug)	14-Sep-22	11:00 AM	GBP	High Volatility		10.2%	10.1%
PPI (MoM) (Aug)	14-Sep-22	5:30 PM	USD	High Volatility		-0.1%	-0.5%
Crude Oil Inventories	14-Sep-22	7:30 PM	USD	High Volatility			8.844M
GDP (QoQ) (Q2)	15-Sep-22	3:45 AM	NZD	High Volatility		0.8%	-0.2%
Employment Change (Aug)	15-Sep-22	6:30 AM	AUD	High Volatility		50.0K	-40.9K
BoE MPC Meeting Minutes	15-Sep-22	4:00 PM	GBP	High Volatility			
Core Retail Sales (MoM) (Aug)	15-Sep-22	5:30 PM	USD	High Volatility		0.2%	0.4%
Initial Jobless Claims	15-Sep-22	5:30 PM	USD	High Volatility		225K	222K
Philadelphia Fed Manufacturing Index (Sep)	15-Sep-22	5:30 PM	USD	High Volatility		3.5	6.2
Retail Sales (MoM) (Aug)	15-Sep-22	5:30 PM	USD	High Volatility		0.2%	0.0%
Led steel Band see a Way Wee	45.0 00	7.00 ***	CAUL	Heli ve I viin		4.007	2.00/
Industrial Production (YoY) (Aug)	15-Sep-22	7:00 AM	CNY	High Volatility		4.0%	3.8%
Retail Sales (MoM) (Aug)	15-Sep-22	11:00 AM	GBP	High Volatility		-0.6%	0.3%
CPI (YoY) (Aug)	15-Sep-22	2:00 PM	EUR	High Volatility		9.1%	9.1%
Interest Rate Decision (Sep)	15-Sep-22	3:30 PM	RUB	High Volatility		7.50%	8.00%

Source: Investing.com

Abbasi and Company (Private) Limited

DISCLAIMER



Note: This chart shows the normal forex trading times of all the major forex trading centers across the globe in Pakistan Standard Time.



Sources: ACPL Research, Forexmarkethours, Dailyfx, Ig

Abbasiand Company (Private) Limited

DISCLAIMER

This report has been prepared by Abbasi and Company (Private) Limited and is provided for information purposes only. Abbasi and Company (Private) Limited (ACPL) is engaged in brokerage business of commodities futures in Pakistan and to provide the trading/ execution facility on Pakistan Mercantile Exchange (PMEX). There is risk of loss in trading in derivatives (futures). The author, directors and other employees of Abbasi and Company (Private) Limited and its affiliates cannot be held responsible for any loss in trading. Futures; futures on margin carries a high level of risk and may not be suitable for all investors. The high degree of leverage can work against the investor/ traders. Before deciding to invest in Commodity derivatives, you should carefully consider your investment objectives, level of experience, and risk appetite. The possibility exists that you could sustain a loss of some or all of your initial investment and therefore you should not invest money that you cannot afford to lose. You should be aware of all the risks associated with futures trading in commodities and other financial products. We take no responsibility for any loss made in investment on any instruments through us. In any event Abbasi and Company (Private) Limited, its affiliates, agents will not be liable to anyone for any loss made or action taken for investment/ trading. Abbasi and Company (Private) Limited, its affiliates, directors and employees cannot be held responsible for any loss in trading due to any problem in connectivity; failure of system; technical problem in the software or any other reason whatever.

All the reports/ recommendations/ trading calls/ opinions are advisory in nature and contains the opinions of the author, which are not to be construed as investment advices. The author, directors and other employees of Abbasi and Company (Private) Limited and its affiliates cannot be held responsible for the accuracy of the information presented herein or for the results of the positions taken based on the opinion

Derivatives trading involve substantial risk. The valuation of the underlying may fluctuate, and as a result, clients may lose their entire original investment. In no event should the content of this research report be construed as an express or an implied promise, guarantee or implication by, or from, Abbasi and Company (Private) Limited that you will profit or that losses can, or will be, limited in any manner whatsoever. Past results are no indication of future performance. The information provided in this report is intended solely for informative purposes and is obtained from sources believed to be reliable. Information is in no way guaranteed. No guarantee of any kind is implied or possible where projections of future conditions are attempted. Investments in securities market are subject to market risks, read all the related documents carefully before investing.

All rights reserved by Abbasi and Company (Private) Limited. This report or any portion hereof may not be reproduced, distributed, or published by any person for any purpose whatsoever. Nor can it be sent to a third party without prior consent of Abbasi and Company (Private) Limited. Action could be taken for unauthorized reproduction, distribution, or publication.

The research analyst, primarily involved in the preparation of this report, certifies that (1) the views expressed in this report accurately reflect his/her personal views about the subject commodity/index /currency pair and (2) no part of his/her compensation was, is or will be directly or indirectly related to the specific recommendations or views expressed in this report.

DISCLOSURE

Following exchange rates are used to convert investment and profit values:

USD/PKR: 230JPY/PKR: 1.6

To arrive at our Target Price, Abbasi & Company (Private) Limited uses following methods:

- Technical Analysis
- Fundamental Analysis

Furthermore, profit and returns are inclusive of all expenses including PMEX Fee, ACPL Fee & Sales Tax

RESEARCH DISSEMINATION POLICY

Abbasi & Company (Private) Limited endeavors to make all reasonable efforts to disseminate research to all eligible clients in a timely manner through either physical or electronic distribution such as email, fax mail etc. Nevertheless, all clients may not receive the material at the same time.

PREPARED BY

Muhammad Salman Phone: (+92) 42 38302028

EXI: 110

Email: salman@abbasiandcompany.com

RESEARCH DEPARTMENT

6 - Shadman, Lahore Phone: (+92) 42 38302028; Ext: 116, 117 Email: research@abbasiandcompany.com web: www.abbasiandcompany.com

HEAD OFFICE

6 - Shadman, Lahore Phone: (+92) 42 38302028

Email: support@abbasiandcompany.com web: www.abbasiandcompany.com